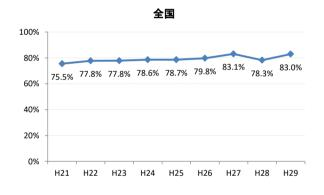
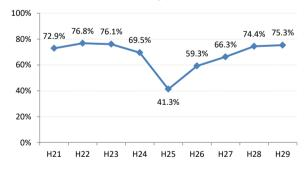
【肺がん】精検受診率の推移

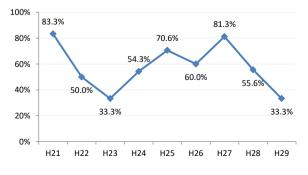
肺	H21	H22	H23	H24	H25	H26	H27	H28	H29
全国	75.5%	77.8%	77.8%	78.6%	78.7%	79.8%	83.1%	78.3%	83.0%
広島県	74.7%	76.0%	75.3%	74.9%	66.3%	70.0%	72.0%	67.8%	72.6%
広島市	72.9%	76.8%	76.1%	69.5%	41.3%	59.3%	66.3%	74.4%	75.3%
呉市	76.1%	90.1%	90.1%	95.0%	90.4%	93.2%	94.5%	86.4%	83.5%
竹原市	83.3%	50.0%	33.3%	54.3%	70.6%	60.0%	81.3%	55.6%	33.3%
三原市	93.5%	90.2%	72.1%	76.5%	90.9%	74.5%	88.9%	95.0%	81.8%
尾道市	76.4%	51.2%	46.0%	69.3%	85.4%	61.1%	88.8%	73.1%	77.4%
福山市	89.0%	86.2%	89.1%	88.7%	84.7%	84.5%	88.2%	93.3%	96.3%
府中市	82.1%	83.3%	80.0%	88.6%	89.4%	84.6%	63.2%	46.2%	69.6%
三次市	93.6%	82.9%	46.1%	47.7%	73.8%	61.0%	32.0%	13.4%	28.6%
庄原市	21.7%	58.7%	62.7%	66.7%	47.6%	49.2%	66.2%	43.4%	52.4%
大竹市	100.0%	66.7%	80.0%	52.6%	71.4%	93.1%	85.7%	100.0%	100.0%
東広島市	75.7%	72.8%	89.4%	93.2%	92.2%	89.1%	89.1%	88.9%	84.9%
廿日市市	95.2%	77.1%	90.9%	92.9%	87.5%	88.0%	85.2%	81.8%	82.1%
安芸高田市	89.5%	45.6%	78.1%	57.1%	44.4%	78.8%	70.6%	80.0%	80.0%
江田島市	100.0%	100.0%	100.0%	100.0%	85.7%	100.0%	100.0%	43.8%	47.5%
府中町	66.7%	81.8%	90.9%	77.3%	76.0%	84.2%	48.0%		
海田町	60.0%	72.7%	72.7%	60.0%	62.5%	85.7%	85.7%	75.0%	0.0%
熊野町	77.5%	74.3%	92.3%	91.3%	80.8%	82.4%	88.9%	87.5%	92.3%
坂町	88.9%	60.0%	80.0%	50.0%	100.0%	60.0%	100.0%	100.0%	100.0%
安芸太田町	94.1%	75.0%	100.0%	90.0%	90.0%	100.0%	90.0%	80.0%	66.7%
北広島町	81.3%	50.0%	33.3%	85.7%	82.4%	81.3%	52.9%	33.3%	73.3%
大崎上島町	100.0%	100.0%	90.9%	83.3%	95.2%	90.9%	100.0%	50.0%	100.0%
世羅町	92.9%	94.1%	48.4%	53.3%	51.2%	85.3%	86.2%	12.1%	65.2%
神石高原町	79.4%	86.7%	86.4%	81.3%	93.1%	85.3%	85.7%	100.0%	100.0%



広島市

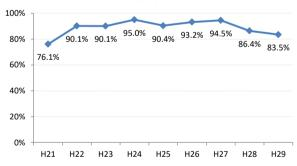


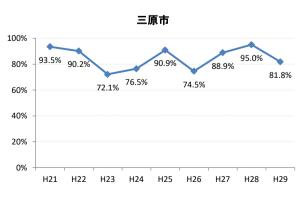






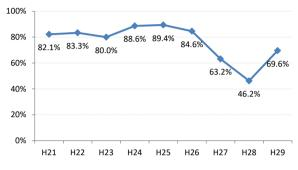




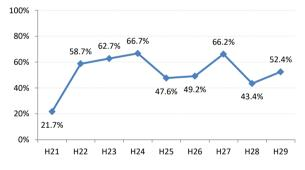




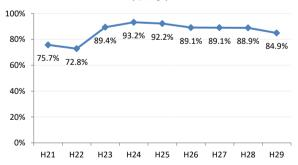




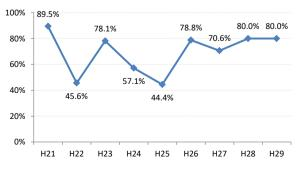


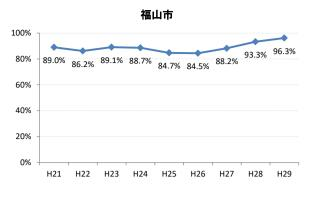














H25

H26

H27

H28

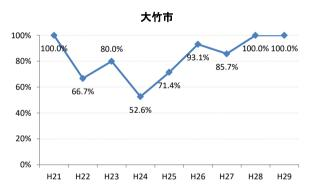
H29

H21

H22

H23

H24





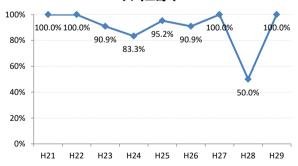








大崎上島町



神石高原町

